volantes





F/LINE33DESIGNED WITH ADVENTURE IN MIND



STORIES START HERE

For over 50 years we've brought a variety of different designs to the sea. Elegant designs, classic designs, luxurious designs. However, with the F//LINE 33 we're bringing a fresh new design unlike anything the yachting world has seen before.

A sleek design. An exhilarating design. A design that effortlessly helps you escape the trappings of the land in seconds, whilst giving you the power to explore the wonder of the sea for hours in uncompromising comfort.

Prepare for adventure like never before. Prepare for the new F//LINE 33.





UNLIMITED POWER MEETS UNPRECEDENTED PRECISION

When the world-famous yacht designer Alberto Mancini drew the very first hand drawn sketch of our new F//LINE 33, he understood that power means nothing without the ability to control it.

That's why along with sleek, elegant and attractive styling, that's guaranteed to turn heads, the F//LINE 33 also boasts twin V8 engines specifically selected for their outstanding performance and ability to ensure you can enjoy the thrill of the journey, with the lightest of touches.

So, whether you're racing gracefully along the coast, or enjoying a leisurely cruise to your favourite lunch spot, you can do it in effortless style.






THE INSPIRATION BEHIND THE NEW COCKPIT LAYOUT? YOU

Whilst others would have sat back and admired the original F//LINE 33's layout, we kept searching in the pursuit of perfection. We kept asking, how can we make it even better? The answer, unsurprisingly, came from those who use it most; you. As a result, we've redesigned the cockpit to offer seating and sunbathing simultaneously and added an optional sleek and stylish hardtop.

So, whether you choose the inboard, or outboard motor option, you'll be ready to take on your next adventure in perfect comfort.

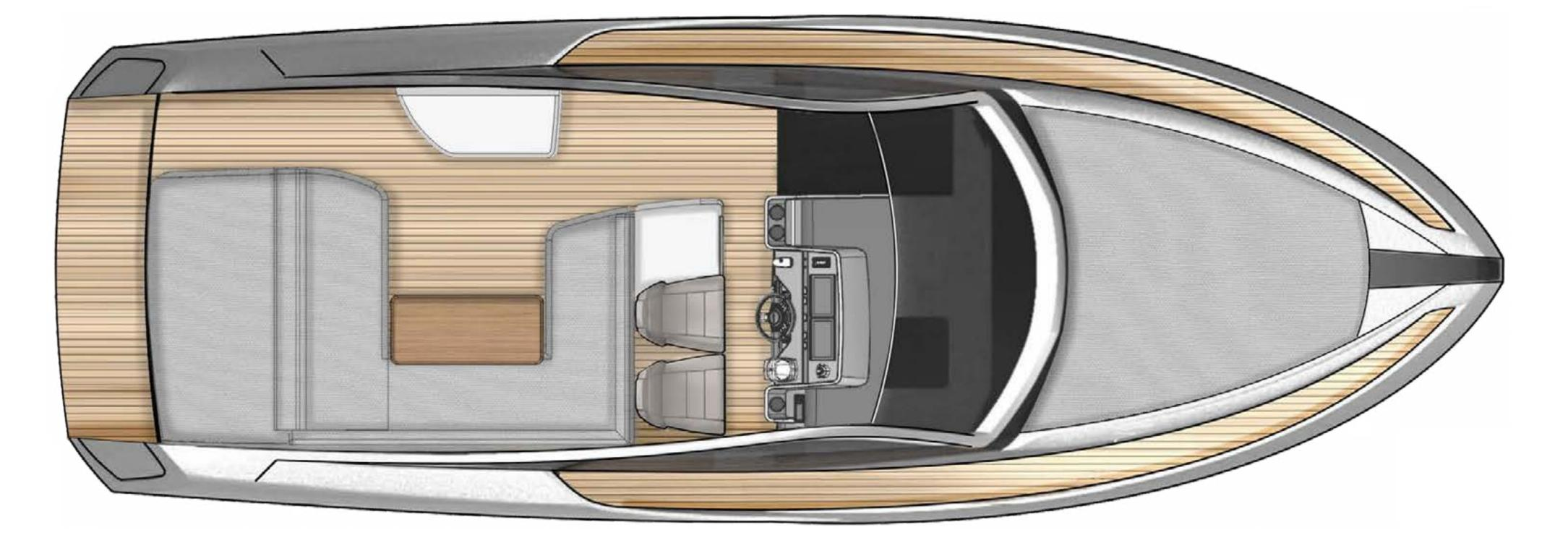


MAIN DECK



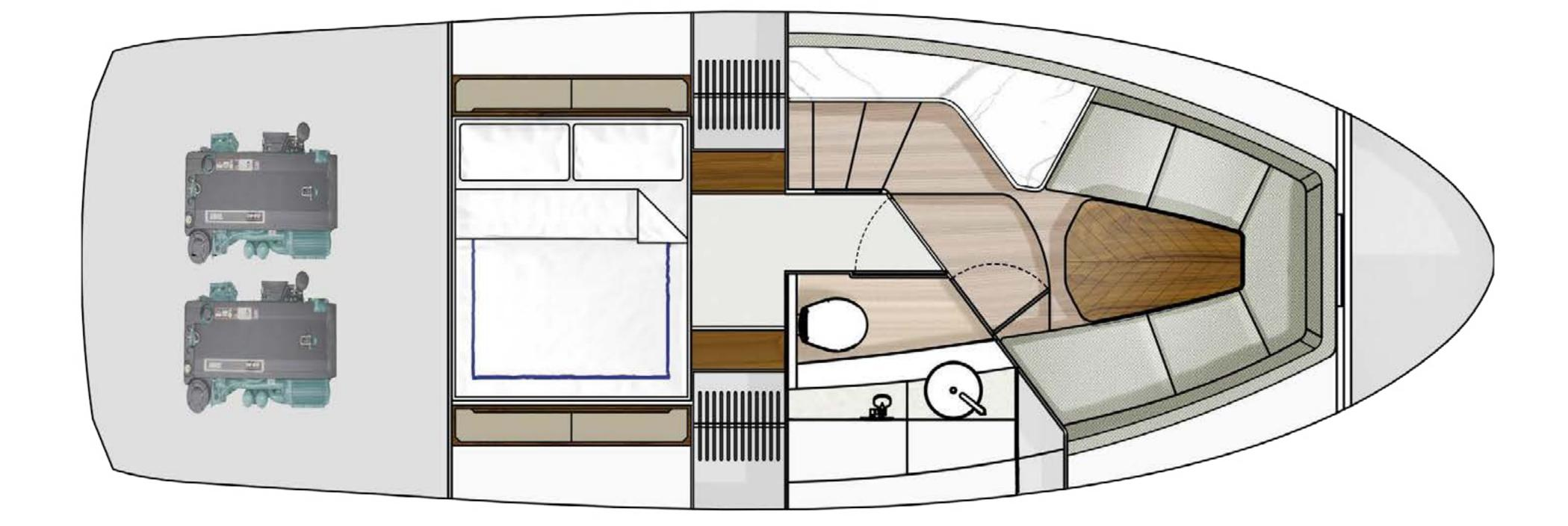
COCKPIT 1

COCKPIT 2



F//LINE33 INBOARD

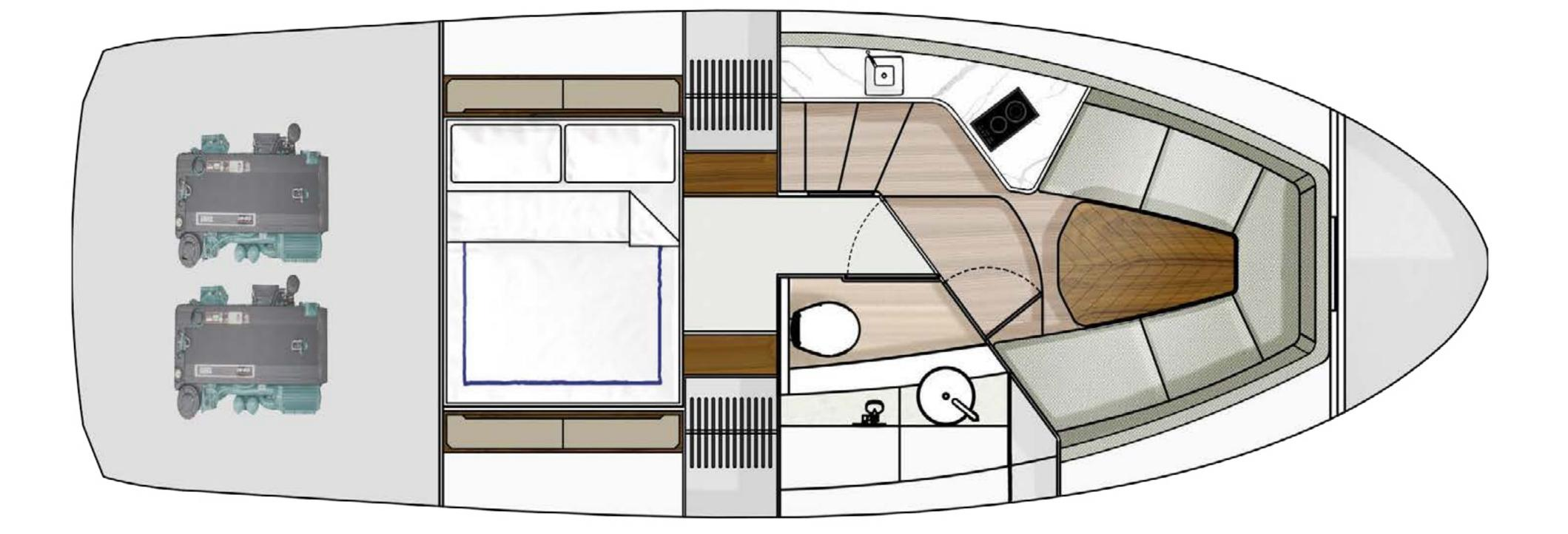
LOWER DECK



STANDARD



UPGRADE



F//LINE33 INBOARD

6

CAREFULLY CONSIDERED PROPORTIONS

F//LINE 33 INBOARD PRINCIPAL DIMENSIONS

Length of hull Beam (inc. gunwale) Draft Airdraft Dry weight (approx.) **Fuel capacity** Water capacity (inc. calorifier) Sleeps Classification Capacity

ENGINES AND PERFORMANCE

Twin Volvo Penta V6-250 petrol, sterndrive (500hp) 33 knots Twin Volvo Penta V8-430 petrol, sterndrive (860hp) 48 knots

32'9" (9.99m) 11'6" (3.5m) 2'10" (0.87m) unloaded 6'4" (1.95m) Hard Top 11'9" (3.57m) 6.6 imp. tons / 7.4 US tons (6,710kg) 150 gallons / 180 US gallons (680 litres) 48 gallons / 58 US gallons (220 litres) 2 - 4 CE Category C 8 persons



F/LINE33 INBOARD



HARDTOP

